# Maestrale Wall Hood

**GFABER** 

A stylish professional kitchen wall range hood





The Maestrale range hood from Faber is a professional hood with a sense of style. With top or direct rear venting and multiple chimney options makes the Maestrale the most versatile and easy to install Pro hood on the market.

Model #	Size   Color	Performance Range	Sound Levels
MAES30SS	30 Stainless	200 - 600 CFM	3.5 - 6.5 sones
MAES36SS	36 Stainless	200 - 600 CFM	3.5 - 6.5 sones
MAES <sub>42</sub> SS	42 Stainless	200 - 600 CFM	3.5 - 6.5 sones
MAES <sub>4</sub> 8SS	48 Stainless	400 -1,200 CFM	5.0 - 12.0 sones

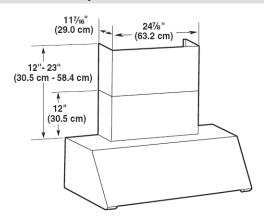


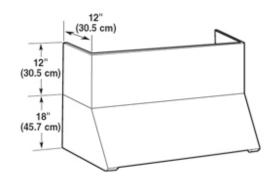
Feature Chart			
Min. / Max. Ceiling Height	N/A		
Canopy Depth / Height	25" D / 18" H		
Controls	3 speed slider with blue LED backlight		
Lighting	3 (30, 36,42") OR 4 (48") X 20 (W) Halogen		
Ducting Top	6" Round or (2) - 6" Round on 48"		
Ducting Direct Rear Venting	6" Round or (2) - 6" Round on 48"		
Grease Filters	dishwasher safe baffle filters		
Pro Motor with Metal Impellers	Yes		
AC Input	120 V - 60 hz		
AC Power	Max 510 W at 4.3 A (30,36,42") Max 720 W at 7.7 A (48")		
<b>Annual Electricty Costs</b>	\$5.73 / Year * (30,36,42")		

<sup>\*</sup> Note – ran 30 minutes a day on low speed with the lights on, 365 days, using the North American average of 12.2 cents per kWh. p.o. box 435 • Wayland, MA 01778 • tel: (508) 358-5353 • fax: (508) 358-5730 • e-mail: info@faberonline.com • www.faberonline.com

# **Dimensional Diagrams**

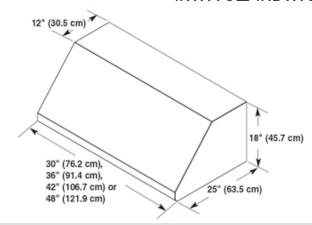
# (see installation instructions for more information)





#### WITH TELESCOPIC CHIMNEY KIT

#### WITH FULL WIDTH DUCT COVER



# **ACCESSORIES**

## **Telescopic Chimney Cover**

24" wide, extends to accomodate 8 - 9 foot ceilings



#### **Full Width Duct Cover**

12" high, extends full width of the hood

## 30" - # FULL30 36" - # FULL36

#TRNSPRO

# CFMRED



### **Duct Transition Kit**

For 48" model only, transitions two 6" openings to one 10" round opening



## **CFM Reducer Kit**

For use in make up air environments where an under 300 cfm hood is required. This kit reduces the ducting to 5" round and reduces the cfm to under 300. NOT FOR USE WITH 48" size hood

















