# INCA SMART SS INSERT RANGE HOOD



**VERSATILE BUILT IN VENT HOOD.** The Inca Smart power pack is perfect for the homeowner who wants a built in range hood that fits into most cabinets and most budgets. This compact insert fits easily into upper cabinets as small as the standard 12" deep x 30" wide and features an exceptionally well-finished face plate.



#### **AVAILABLE MODELS**

| Model #  | Size / Color | Motor Class (CFM) | Sound Levels (sones) |
|----------|--------------|-------------------|----------------------|
| INSM28SS | 28 Stainless | 250 CFM           | 0.8 - 3.5 sones      |

### **KEY FEATURES**



LED Indicator Push Button Backlit electronic controls with a LED light to indicate the current speed.



Halogen Lighting 2 20 (W) bulbs offer a warmer light for your cooking surface.



Easy Snap Mounting Clips Installation with easy with built-in adjustable clips that tighten onto the sides of the cabinet floor

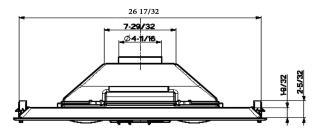
# INCA SMART SS INSERT RANGE HOOD



## **SPECIFICATIONS**

| cut out dimensions                         | 26 21/32" W / 10 9/32"D   |  |  |
|--|---|--|--|
| convertible to ductless /<br>recirculating | yes – charcoal filter needed, need air return<br>back into kitchen out of cabinet |  |  |
| controls                                   | 4 speed electronic push w/multi-colored<br>LED                                    |  |  |
| lighting                                   | 2 x 20 (w) halogen  |  |  |
| ducting top                                | 5" round  |  |  |
| grease filters                             | dishwasher safe SS mesh   |  |  |
| built in mounting hardware                 | yes - easy snap mounting clips  |  |  |
| 10 minute intensive speed                  | yes   |  |  |
| AC input                                   | 120 V - 60 hz   |  |  |
| AC power                                   | Max 190 W at 1.6 A  |  |  |
| green energy saver mode                    | yes   |  |  |

DIMENSIONS



**Front View** 

## PERFORMANCE

| SPEED | 1  | 2   | 3   | 4   |
|-------|----|-----|-----|-----|
| CFM   | 65 | 130 | 195 | 250 |
| Sones | .8 | 1.5 | 2.5 | 3.5 |

### **ACCESSORIES**

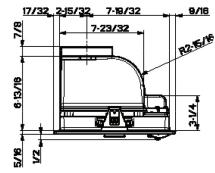
#### # FILTER4 -

#### **Charcoal Filter Kit**

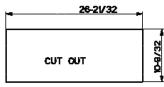
High quality charcoal filter for use when recirculating the air back into the kitchen. Filters out odor and should be replaced every 6 months. Some ductwork is required to exhaust the unit out of the cabinet.

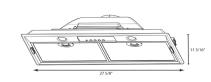
#### # LINE30ST / LINE36ST -

Stainless Steel Liner 30 & 36" Create a perfectly sealed, non-combustible 4" tall perimeter to "line" the wood below the Inca Smart. Depth adjustable from 16" - 17 7/8". For use with the 28" Inca Smart or Inca HC only.



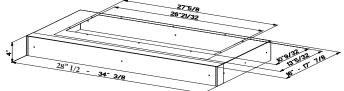






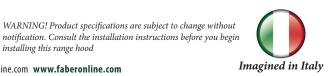
Cut Out

**Bottom View** 



WARNING! Product specifications are subject to change without

30" or 36" Liner



2<mark>0</mark>2C

ŲĻ