

## **VERSITILE VENTILATION**

The Inca In-Light by Faber features a flush mounted stainless panel which hides the grease filters and reduces noise. With an advanced perimetric filter system, electronic controls, and an included remote control, the Inca In-Light packs a lot of features in a small body that fits into 12" deep cabinets.

# **AVAILABLE MODELS**

Model #	FUN#	Size / Color	Motor Class (CFM)
INLT21SSV	305.0624.299	21" Stainless Steel	295/395/600 CFM
INLT28SSV	305.0553.524	28" Stainless Steel	295/395/600 CFM
INLT35SSV	305.0624.300	35" Stainless Steel	295/395/600 CFM



BUILT IN FLUSH MOUNTED
RANGE HOOD NOW WITH
VAM TECHNOLOGY AND A
DEPTH OF 11 1/4" MAKING
IT AN IDEAL CHOICE FOR
SHALLOW DEPTH CABINETRY















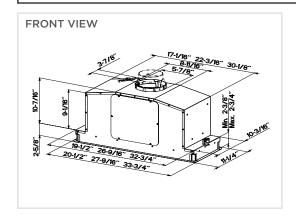


MODEL	FUN#	SIZE/MATERIAL	MOTOR CLASS
INLT21SSV	305.0624.299	21" Stainless Steel	295/395/600 CFM
INLT28SSV	305.0553.524	28" Stainless Steel	295/395/600 CFM
INLT35SSV	305.0624.300	35" Stainless Steel	295/395/600 CFM



FEATURES		PERFORMANCE		ACCESSORIES	
Dimensions		Motor		LINE30ST	
Cabinet Cut Out 21"/ 28"	19 ½" / 26 %6" W x 10 ¼" D	No. of Fan Speeds	4	30" SS Liner (16 - 17 %" D) Use with INLT28	
Cabinet Cut Out 35"	32 %" W x 10 1/4" D	Motor Class  Variable Air	295/395/600 Ability to set to	LINE36ST 36" SS Liner (16 - 17 %" D) Use with INLT28	
Height Inside Cabinet	13 1/16"	Management	295, 395, 600 CFM	LINE36PT 36" SS Liner (16 - 17 1/6" D) Use with INLT35	
Ducting		Perimeter Aspiration	Yes		
Туре	Ducted/ Recirculating with	Energy-Efficient Motor	Yes	FILTER1 Charcoal Filter Kit	
	FILTER1/FILTER1LL2	Display		FILTER1LL2	
Duct Size	Top 6" Round			Long Lasting Charcoal Filter	
Lighting		Controls	Electronic With White LED	WIREBOX	
Type	LED Bar			Fixed Wiring Box	
• .		Intensive Speed	10 Minutes	MUDAMPER6	
# of Bulbs	One - 3 Watt - 1 Level	Delay Shut-off	15 Minutes	6" Make-up Air Kit	
Grease Filters		Other		MUDAMPER8	
Filter Type	Mesh	ADA Compliant	With Remote	8" Make-up Air Kit	
Dishwasher Safe	Yes	Remote Control	Control Included	LINSPT301228 30" Self Supporting Liner	
Easy Snap Clip	Yes			(17 ½" - 20 ½" D)	
Installation		Power Cord	Included	<b>LINSPT361228</b> 36" Self Supporting Liner (17 ½" - 20 ½" D)	

## **DIMENSIONAL DRAWINGS**

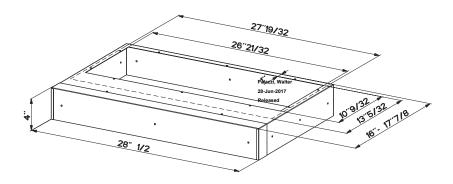


**G** FABER

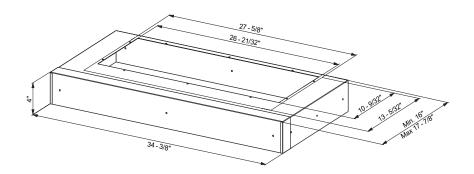
## LINER SPECIFICATIONS

Liners are stainless steel kits that are optional for cabinet insert hoods. They create a metal perimeter to "line" the wood below the range hood with metal. They create a more finished look and move the range hood up creating additional capture area. In some cases, a liner may be required by local code if the cabinet starts at below 30" off the stove (check local building codes). All liners are adjustable in depth with a telescoping frame.

#### LINE30ST - USE WITH INLT28 ONLY FOR 30" WIDE CABINETS

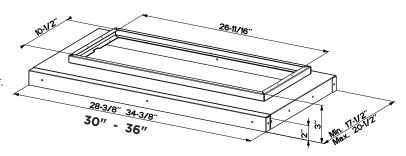


#### LINE36ST - USE WITH INLT28 ONLY FOR 36" WIDE CABINETS



#### LINSPT301228 / LINSPT361228 SELF SUPPORTING LINER USE WITH INLT28 ONLY

The liner is installed with screws against the walls of the cabinet, aligned with the cabinet bottom. The hood is installed onto the thick metal interior portion of the liner and is fully supported by the liner.



Rev5 1122

