


VERSATILE BUILT IN VENT HOOD. The Inca Smart power pack is perfect for the homeowner who wants a built in range hood that fits into most cabinets and most budgets. This compact insert fits easily into upper cabinets as small as the standard 12" deep x 24" or 30" wide and features an exceptionally well-finished face plate.



AVAILABLE MODELS

Model #	Size / Color	Motor Class (CFM)	Sound Levels (sones)
INSM24GR250-B	24 Gray	250 CFM	1 - 3 sones
INSM28GR250-B	28 Gray	250 CFM	1 - 3 sones

KEY FEATURES



3 Speed Slide Control Easy use slide controls for speed and lighting.



Halogen Lighting 2 x 28 (W) bulbs offer a warmer light for your cooking surface while reducing consumption by 30%.



Easy Snap Mounting Clips Installation is made easy with built-in adjustable clips that tighten onto the sides of the cabinet floor.

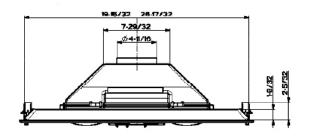
INCA SMART GRAY INSERT RANGE HOOD



SPECIFICATIONS

DIMENSIONS

cut out dimensions	(24") 19 19/32" W / 10 9/32"D (28") 26 21/32" W / 10 9/32"D	
convertible to ductless / recirculating	yes – charcoal filter needed, need air return back into kitchen out of cabinet	
controls	3 speed slide control	
lighting	2 x 28 (w) halogen	
ducting top	5" round	
grease filters	dishwasher safe mesh	
built in mounting hardware	yes - easy snap mounting clips	
AC input	120 V - 60 hz	
AC power	Max 190 W at 1.6 A	
green energy saver mode	yes	



Front View

PERFORMANCE

SPEED	1	2	3
CFM	85	160	250
Sones	1	2	3

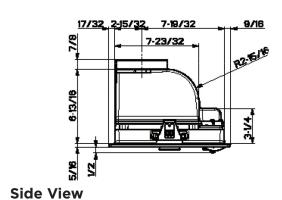
ACCESSORIES

FILTER4 -**Charcoal Filter Kit**

High quality charcoal filter for use when recirculating the air back into the kitchen. Filters out odor and should be replaced every 6 months. Some ductwork is required to exhaust the unit out of the cabinet.

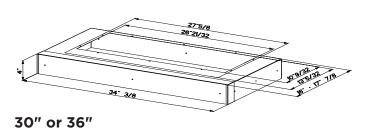
LINE30ST / LINE36ST -**Stainless Steel Liner 30 &** 36" Create a perfectly sealed, non-combustible 4" tall perimeter to "line" the wood below the Inca Smart. Depth adjustable from 16" - 17 7/8". For use with the 28" Inca Smart or Inca HC only.

NOTE: Liners do not fit the Inca Smart Gray 24"



19-19/32 26-21/32 (0°°) CUT OUT

Bottom View Cut Out















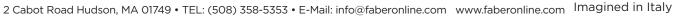




WARNING! Product specifications are subject to change without notification. Consult the installation instructions before you begin installing this range hood. * Check local make up air codes for guidelines.







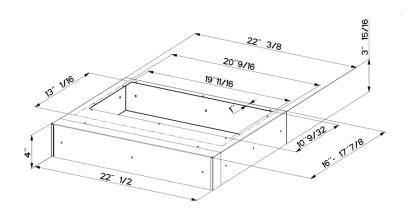
INCA SMART GRAY



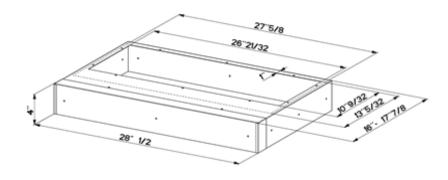
LINER SPECIFICATIONS

Liners are stainless steel kits that are optional for cabinet insert hoods. They create a metal 4" tall perimeter to "line" the wood below the range hood with metal. They create a more finished look and move the range hood up 4" creating additional capture area. In some cases, a liner may be required by local code if the cabinet starts at below 30" off the stove (check local building codes). All liners are adjustable in depth with a telescoping frame.

LINE24ST - USE WITH INSM24 ONLY FOR 24" WIDE CABINETS



LINE3OST - USE WITH INSM28 ONLY FOR 30" WIDE CABINETS



LINE36ST - USE WITH INSM28 ONLY FOR 36" WIDE

